

LEILA Portal User Manual



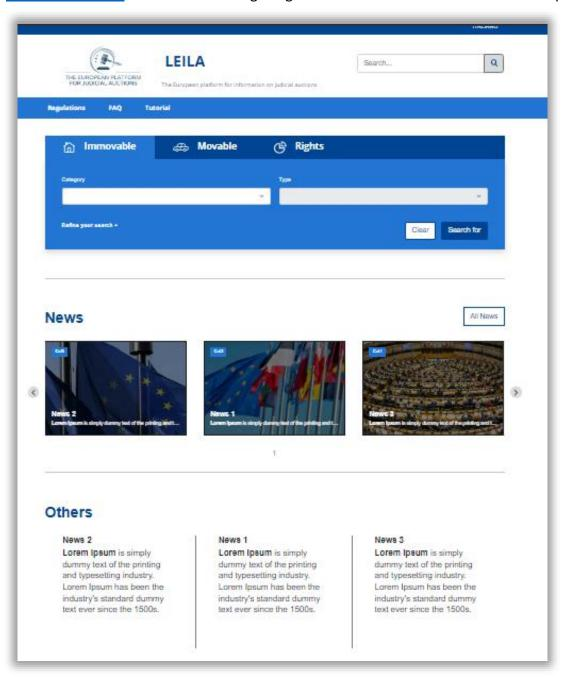
Summary

1.	Ho	me Page	3
2.	Poi	rtal components and functionalities	5
		earch Auctions	
		Results section	
		Judicial auction detail	
		News	
		Regulations	
		FAQs	
		Tutorials	
	2.7	Header	.16
			16



1. Home Page

The portal is public and for simple users is not required any authentication, the portal is reachable by the <u>url:http://leila_url</u> and in the following image there is the screenshot of LEILA Home page.



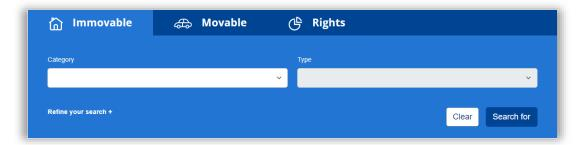


The home page of LEILA is composed of:

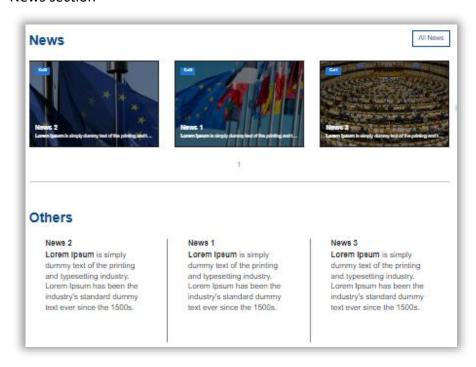
Header (present on every page of the portal):



Research section



News section



Footer (present in each section of the portal):





2. Portal components and functionalities

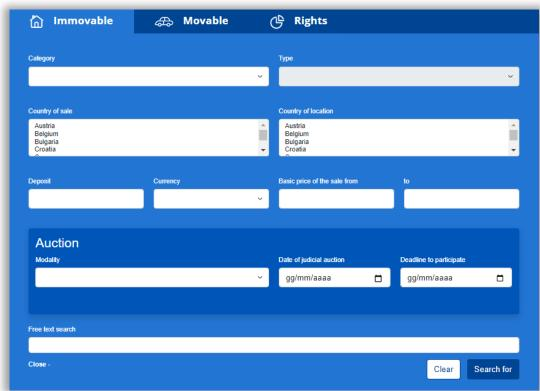
2.1 Search Auctions

The search form of LEILA by default consists of two main filters: **Category** and **Type**, these filters are the same for each tab and in particular the Type is automatically populated according to the selected category.



By selecting "Refine your search" you can specialize the search adding new filter. Below there is the screenshot where you can see all filter for an Immovable asset:



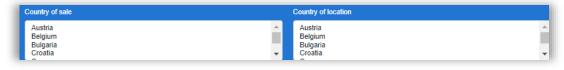


Composition:

• Macro categories section: this section allows you to select a macro category for the search to be performed, for example, Immovable is selected in the following figure:



- Category section e type allows you to select the sub-categories:
- Country of sale and country of location section allows you to select the countries (since it is a multiple selection) by filtering the search by the countries publishing the judicial auctions (country of sale) and the countries where the judicial auctions are held (country of location):





• **Deposit / currency / basic price from / to section** allows you to filter the search based on the minimum deposit / currency / basic price from / to:



- Auction section: allows you to add filters to your search by:
 - Modality of the auction
 - Date of the judicial auction
 - Deadline for participation
 - Free text



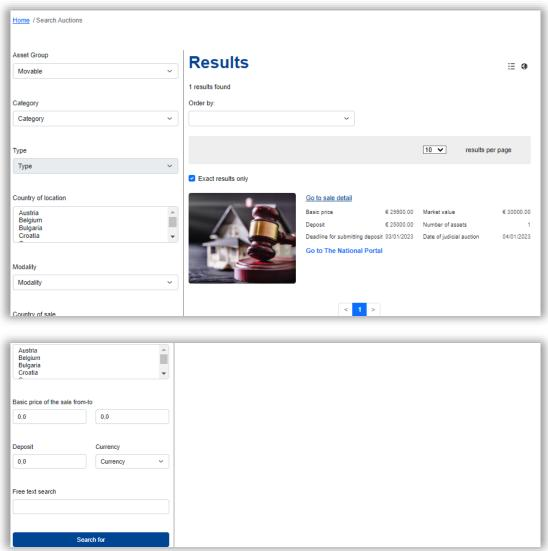
• Clear / Search for: they allow you to clear the current search or to execute it:



2.1.1 Results section

Once the search has been performed, you will be redirected to the following page (search for **Movables**):

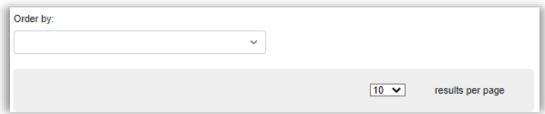




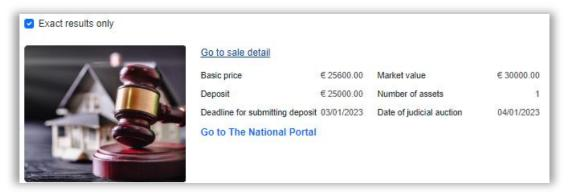
Composition:

- In the left section we find all filters indicated above for the search from the home page;
- At the top of the results, we find the section for sorting and selecting the number of elements to display per page:





- **Exact results only**: if selected, it will perform the exact search, otherwise the search will be approximate. We will show the images in the next sections.
- The results will appear as follows:
 View with exact search:

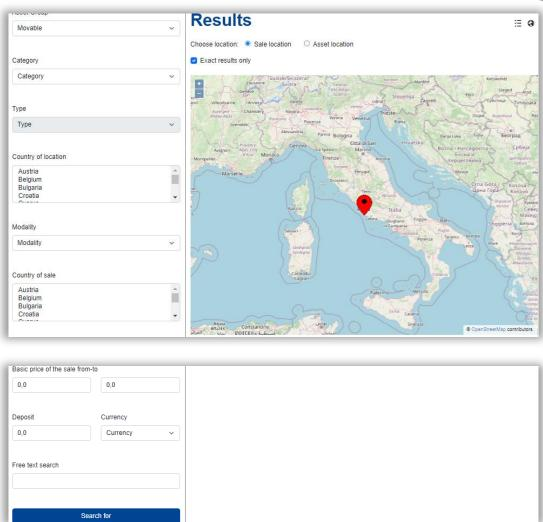


View without exact search, in this case you see that there is an alert message highlighted by yellow color "NO EXACT RESULT":



- Clicking "Go to the national portal" you are redirected to the specific Sales inside National Portal
- Results display mode on map: accessible through the button, 💿 it will display the following screen:





Note: the filters section remains unchanged. As for the right section we have:

• Selection "choose location" you can filter the map for sale location or asset location:



- **Exact results only**: explained above, if this is not selected in the map you see all pin with approximate result and the color become yellow. Approximate results are retrieved considering just the main filter category and type.
- Map: the points where the sale locations or asset locations are located will be displayed here and, by selecting one of the points, the details can be seen as follows:





2.1.2 Judicial auction detail

The detail of the judicial auction is as follows:





Sale Detail **GENERAL INFO Basic price** 25600.0 € Market value 30000.0 € Deposit 25000.0€ Deadline for 03/01/2023 submitting deposit Lorem ipsum dolor sit amet, consectetur adipiscing elit. Quisque Sale description bibendum hendrerit nulla, vel fringilla leo iaculis in. Aenean cursus lobortis ante, euismod dapibus ex scelerisque id. Proin ornare varius nunc, in convallis eros gravida ut. Ut a leo imperdiet, feugiat leo ac, semper quam. In fermentum rhoncus leo, eu vestibulum leo auctor et. Aliquam id neque in sem sagittis rhoncus.

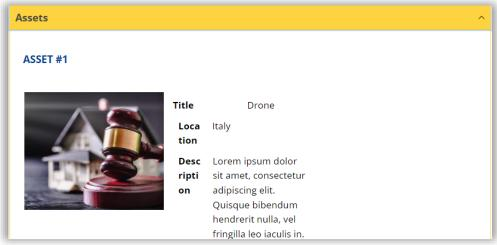
Auction modality In person auction Date for judical 04/01/2023 auction Auction description Lorem ipsum dolor sit amet, consectetur adipiscing elit. Quisque bibendum hendrerit nulla, vel fringilla leo iaculis in. Aenean cursus lobortis ante, euismod dapibus ex scelerisque id. Proin ornare varius nunc, in convallis eros gravida ut. Ut a leo imperdiet, feugiat leo ac, semper quam. In fermentum rhoncus leo, eu vestibulum leo auctor et. Aliquam id neque in sem sagittis rhoncus.

Assets: Judicial auction assets are found under an accordion. Therefore, the views are as follows: When opening the detail:

Assets

By clicking on Assets:

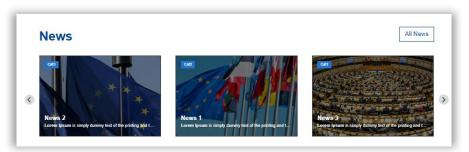




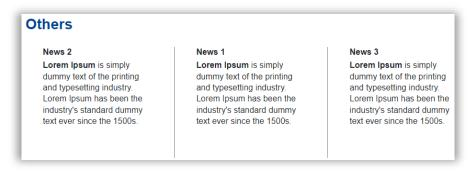
2.2 News

As for the news, on the home page side we have two views:

1. Carousel:

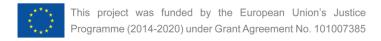


2. Without images:



3. All news section, reachable via the button

All New





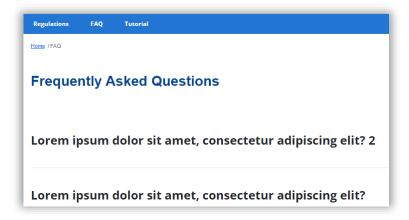
News News 3 News 2 News 1 Lorem Ipsum is simply Lorem Ipsum is simply Lorem Ipsum is simply dummy text of the printing dummy text of the printing dummy text of the printing and typesetting industry. and typesetting industry. and typesetting industry. Lorem Ipsum has been the Lorem Ipsum has been the Lorem Ipsum has been the industry's standard dummy industry's standard dummy industry's standard dummy text ever since the 1500s. text ever since the 1500s. text ever since the 1500s.

2.3 Regulations

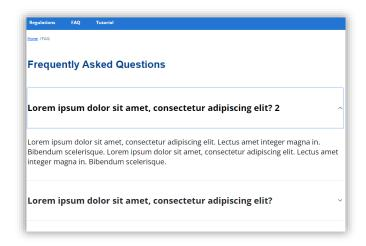
Accessible via the **Regulations link** in the **header**, it allows display the policy, rule and regulation to use the portal.

2.4 FAQs

In this section we find the **Frequently Asked Questions**; reachable via the link in the **"FAQ" header** and the visualization is in accordion:

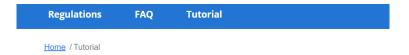






2.5 Tutorials

This section can be reached via the link in the "**Tutorial "header**. Allows you to view the following page:



Tutorials & Guides

Below the user manuals and tutorial about

Member State Integration User Guide
Installation User Guide
Profile Editor - User Guide



2.7 Header

The header looks like this:

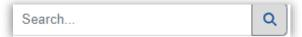


Composition:

• Language selector: allows you to select the language for displaying the portal.



• **Search bar:** allows you to perform a general search within the portal. This search is performed on the basis of multiple types of content present on the portal (e.g., news, faq, regulations, tutorials).



• Page navigation: allows navigation in the Regulations, FAQ and Tutorial pages.



2.8 Footer

The footer is located at the bottom and is displayed as follows:

